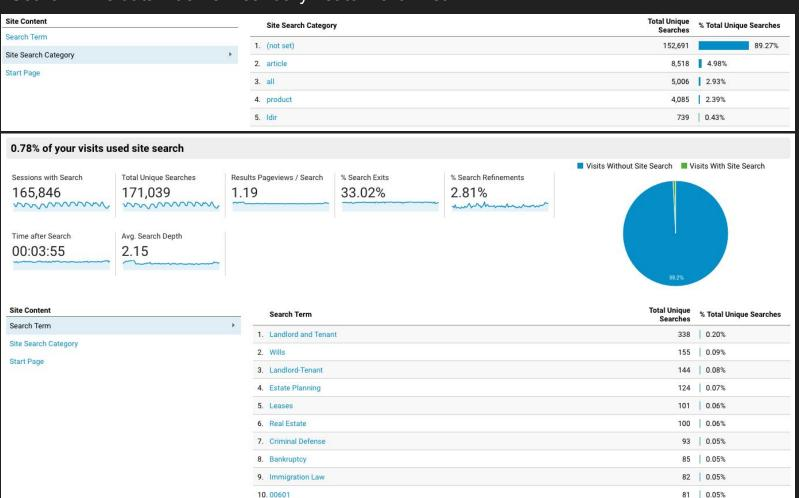
ANALYTICS

A look at what numbers and data we have before and after the redesign

Search data collected 3/1-3/7 What pages search is happening on and what users are searching.

Site Content	Search Term	Total Unique Searches	% Total Unique Searches
Search Term Site Search Category Start Page	1. Landlord and Tenant	25	0.30%
	2. Leases	16	0.19%
	3. Criminal Defense	13	0.15%
	4. Estate Planning	12	0.14%
	5. incorporation	12	0.14%
	6. Bankruptcy	11	0.13%
	7. Real Estate	11	0.13%
	8. Wills	11	0.13%
	9. Landlord-Tenant	10	0.12%
	10. Business Formation	9	0.11%
Site Content	Start Page	Total Unique Searches	% Total Unique Searches
Search Term	1. /referral/front-form	6,416	76.24%
Site Search Category Start Page	2. /search2	1,355	16.10%
	3. (entrance)	170	2.02%
	4. /index.html	23	0.27%
	5. /search2?actionType=getResults&return=1	19	0.23%
	6. /lawyers	10	0.12%
	6. /lawyers7. /search2?actionType=getResults		0.12%
			0.12%
	7. /search2?actionType=getResults	10 5	0.12%

Search: This data was from January 1st to March 1st.



According to GA: few are selecting the drop down options.

Looking at keywords being searched we can see a few that stand out.

ARTICLES- collected 1/1-3/8

15. /how-llcs-are-taxed-29675.html

16. /when-apply-us-citizenship-46704.html

18. /wrongful-termination-was-firing-illegal-32282.html

These are both the same time frame, not sure what the

differences are but showed up as top article pages viewed.						
Page path level 2 ②	Pageviews (?)	↓ Unique Pageviews ?	Avg. Time on Page	Bounce Rate ?	% Exit ?	
	22,359,503 % of Total: 85.37% (26,191,954		00:03:10 Avg for View: 00:02:40 (19.05%)	79.04% Avg for View: 78.10% (1.21%)	68.95% Avg for View: 63.66% (8.31%)	
1. 🗀 /free-books/	1,609,143 (7.20%	(7.52%) 1,475,257	00:04:28	82.69%	76.63%	
2. 🗀 /content/	109,865 (0.49%	92,617 (0.47%)	00:02:14	83.58%	65.03%	
3. 🖂 /difference-between-us-green-card-us-citizenship.html	60,921 (0.27%	56,005 (0.29%)	00:03:46	82.06%	81.07%	
4. 🖂 /evictions-renters-tenants-rights-29824.html	59,537 (0.27%	53,937 (0.28%)	00:04:29	78.84%	72.30%	
5. 🗖 /avoid-capital-gains-tax-selling-home-29901.html	59,221 (0.26%	55,503 (0.28%)	00:06:16	91.24%	89.72%	
6. /will-i-get-penalized-working-while-collecting-social-security-retirement.html	56,686 (0.25%	52,689 (0.27%)	00:05:58	91.00%	90.17%	
7. /statute-of-limitations-state-laws-chart-29941.html	54,448 (0.24%	50,132 (0.26%)	00:02:43	88.38%	71.40%	
8. /can-the-irs-take-tax-refund-child-support-arrears.html	50,097 (0.22%	45,977 (0.23%)	00:04:52	87.41%	86.71%	
9. 🖂 /getting-patent-yourself-29493.html	48,869 (0.22%	41,839 (0.21%)	00:03:16	67.16%	66.00%	
10. 🖂 /top-ten-tax-deductions-landlords-29497.html	48,589 (0.22%	41,216 (0.21%)	00:03:03	70.57%	67.05%	
11. 🖂 /form-llc-how-to-organize-llc-30287.html	48,305 (0.22%	42,291 (0.22%)	00:02:13	52.79%	51.88%	
12. /how-estate-settled-if-theres-32442.html	48,270 (0.22%	42,428 (0.22%)	00:03:38	69.44%	62.95%	
13.	47,845 (0.21%	40,071 (0.20%)	00:03:09	74.79%	73.30%	
14. /mold-rentals-landlord-liability-responsibility-prevention-30230.html	45,705 (0.20%	39,571 (0.20%)	00:04:06	72.39%	68.19%	

43,361 (0.19%)

39,933 (0.18%)

39,667 (0.18%)

38,786 (0.17%)

38,908 (0.20%)

37,183 (0.19%)

37,470 (0.19%)

35,100 (0.18%)

00:05:10

00:05:28

00:03:59

00:04:51

78.40%

85.48%

90.34%

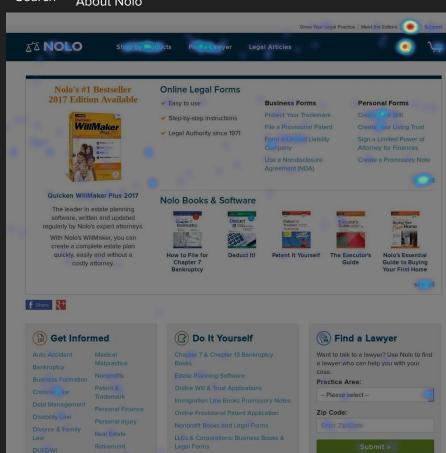
79.99%

75.68%

83.93%

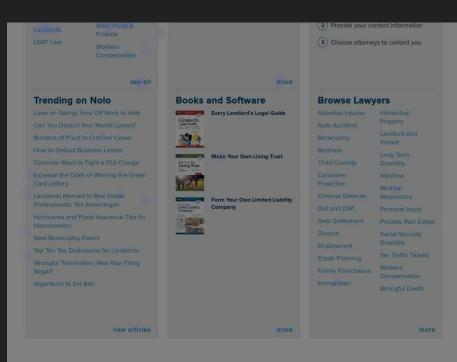
88.60%

76.05%



How It Works

1 Briefly tell us about your case







Products & Services

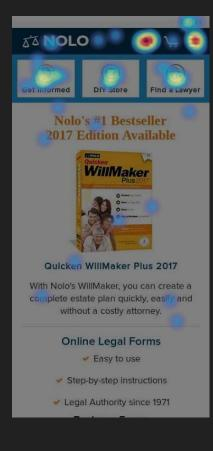
Lawyer Directory

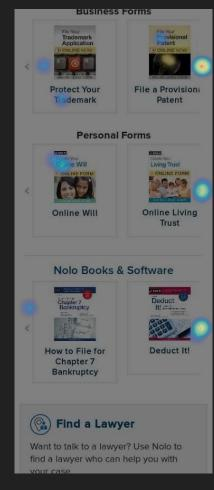
Free Legal Information

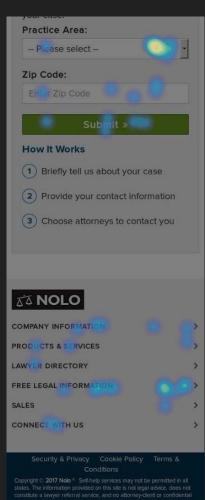
Sales

Connect With Us f Facebook

Google Plus







Three call to action buttons
Search
Menu
Scroll through product photos
Free legal information
Lead form practice area dropdown